

COLUMBUS MARKET

# STOCK Moulding Collection



**Holmes Lumber**   
*The Lumberyard For Professionals*

# In-Stock Moulding Collection

*Note: Stock can vary by location.*

contents

Sales Policies ..... 1  
 Numbering Code .. 1

## Hardwood Moulding

Astragal.....20  
 Backband ..... 6  
 Base ..... 7  
 Base Blocks.....9  
 Base Cap..... 16  
 Cabinet Mould..... 18  
 Casing.....3  
 Chair Rail..... 15  
 Cove ..... 17  
 Crown..... 10  
 Door Jamb .....20  
 Door Stop..... 19  
 Glass Bead..... 18  
 Half Round.....20  
 Landing Tread.....20  
 Lattice ..... 19  
 Mullions ..... 18  
 Nosing ..... 19  
 Outside Corner ..... 18  
 Panel Mould ..... 17

Planking .....20  
 Quarter Round ..... 17  
 S4S .....2  
 Screen Mould..... 17  
 Shoe Mould ..... 17  
 Window Sill..... 15

## Solid Pine

Parting Stop.....22  
 S4S .....2  
 Screen Mould.....21  
 Shoe .....21

## Primed Finger-Joint

Base .....21  
 Casing.....21  
 Crown.....22  
 Door Jamb .....22  
 Door Stop.....22  
 S4S .....2  
 Shoe .....21

## Medium Density Fiberboard (MDF)

Base .....25  
 Base Cap.....25  
 Casing.....23  
 Chair Rail.....30  
 Crown.....28  
 S4S .....2  
 Tongue & Groove ..27

## Stair Parts

Balusters.....32  
 Handrail .....34  
 Iron.....31  
 Newels.....33  
 Risers .....32  
 Rosettes.....34  
 Shoe Rail .....34  
 Treads.....32

## Plywood

.....35

## MISSION STATEMENT

We are committed to:

1. Providing professional builders and consumers with high quality lumber and building materials at a superior level of customer service and product expertise.
2. Providing value-added services to our customers to increase their and our success and profitability.
3. Constant evaluation and improvement of the way we conduct our business.
4. The application of evolving technology and methods to the customer/lumberyard relationship.
5. Exercising honesty, courtesy, and integrity in all relations with customers, co-workers, suppliers, and competitors.
6. A caring and supportive environment providing opportunity for personal growth, fulfillment, recognition of accomplishment, security, and contribution.

# Sales Policies

**SERVICE:** The management and staff of Holmes Lumber Company recognizes that our success depends upon the success and satisfaction of you, our customers. We strive to supply you with the best in both products and services.

**PRICING:** Prices and quotes are available from any of our professional sales team members. Please note that prices are subject to change.

**ORDERS:** Orders may be placed in-person, by phone, or e-mail. Verify your order with a Holmes Lumber Salesman.

**SPECIAL ORDERS:** If the knife is made—allow **10 full business days** lead time. If knife is not made—allow **15 full business days** lead time. Returns are subject to no credit.

**RETURNS:** Returns may be subject to a restocking charge. Exceptions are errors by Holmes Lumber Company or if the quality of the product is defective as affirmed by Holmes Lumber or our vender.

**SHIPPING:** We have our own trim specific delivery fleet to ensure that your items arrive in quality condition. Please be in contact with your salesman to schedule delivery date and time.

**PRICING NOTES:**

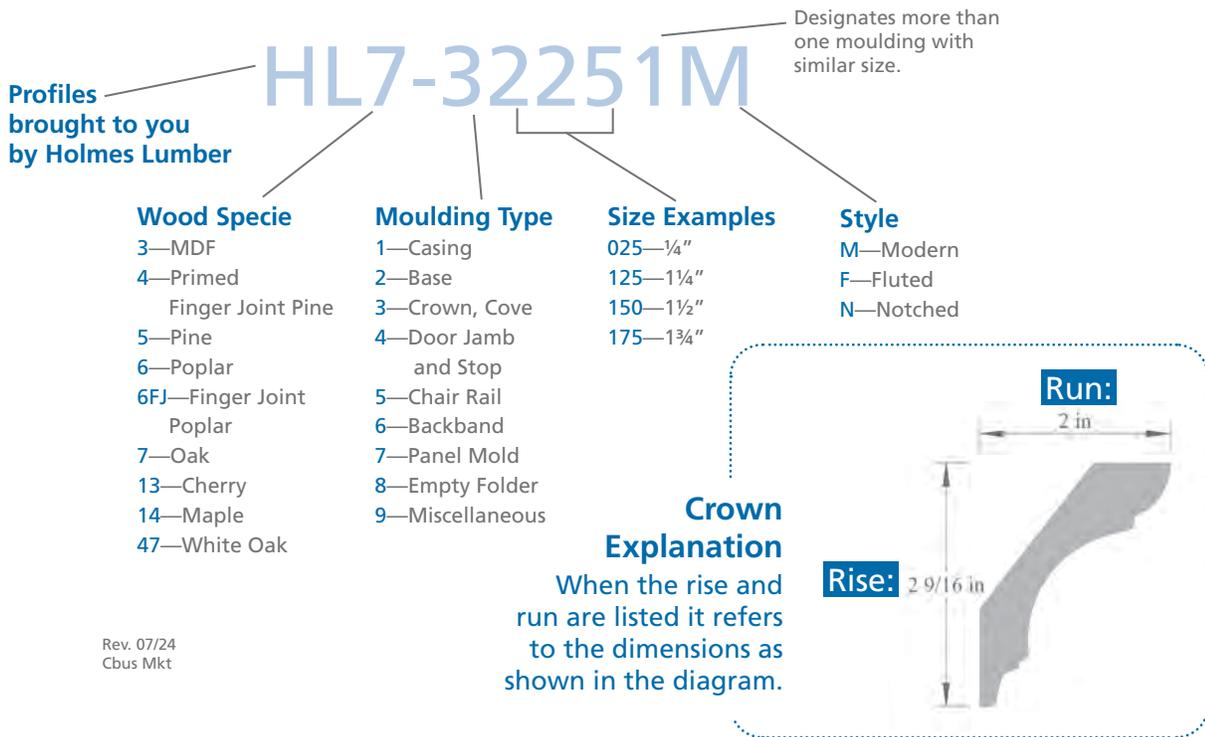
- Add 10% for specified lengths.

**CUSTOM PROFILES:**

- Add \$50.00 minimum order charge to custom profile quantities less than 200'.
- Custom knife charge—\$60.00 per inch.



## Numbering Code



## S4S STOCK

**Poplar**

5/16" x 5-1/2" (263284)  
 5/16" x 7-1/2" (263285)  
 5/16" x 9-1/2" (263286)  
 5/16" x 11-1/2" (263283)  
 3/4" x 1-5/8" (700426)  
 3/4" x 2" Net (700427)  
 3/4" x 2-1/2" (700428)  
 3/4" x 3-1/2" (700429)  
 3/4" x 5-1/2" (700430)  
 3/4" x 7-1/4" (700431)  
 3/4" x 9-1/4" (700432)  
 3/4" x 11-1/4" (700433)  
 1" Net x 3-1/2" (64993)  
 1" Net x 5-1/2" (64994)  
 1" Net x 7-1/4" (64995)  
 1" Net x 9-1/4" (117987)  
 1" Net x 11-1/4" (64996)  
 1-1/2" x 3-1/2" (263267)  
 1-1/2" x 5-1/2" (263268)  
 1-1/2" x 7-1/2" (263269)  
 1-1/2" x 9-1/2" (263270)

**Fingerjoint Poplar**

3/4" x 1-1/2" (171918)  
 3/4" x 3-1/2" (171919)  
 3/4" x 5-1/2" (171920)  
 3/4" x 7-1/4" (171921)  
 3/4" x 9-1/4" (171922)  
 3/4" x 11-1/4" (171923)

**Primed Fingerjoint Poplar**

3/4" x 3-1/2" x 16' (59843)  
 3/4" x 5-1/2" x 16' (59844)  
 3/4" x 7-1/4" x 16' (59845)  
 3/4" x 9-1/4" x 16' (59846)  
 3/4" x 11-1/4" x 16' (59847)

**MDF**

11/16" x 3-1/2" (700073)  
 11/16" x 5-1/2" (700077)  
 11/16" x 7-1/4" (700078)  
 11/16" x 9-1/4" (700070)  
 11/16" x 11-1/4" (700071)

**Red Oak**

3/4" x 1-5/8" (700298)  
 3/4" x 3-1/2" (700301)  
 3/4" x 5-1/2" (700302)  
 3/4" x 7-1/4" (700303)  
 3/4" x 9-1/4" (700304)  
 3/4" x 11-1/4" (700305)

**White Oak**

3/4" x 7-1/4" (211615)  
 3/4" x 9-1/4" (194624)

**Cherry**

3/4" x 7-1/4" (172109)

**Hard Maple**

3/4" x 7-1/4" (172104)

**Radiata Pine**

3/4" x 5-1/2" (700139)  
 3/4" x 7-1/4" (700141)

**Flex**

3/4" x 3-1/2" x 12' (113037)

# CASING



HL1225  $\frac{9}{16}$ " x  $2\frac{1}{4}$ " **POPLAR** (700310) (6/8 Leg 700311)



HL1225M  $\frac{9}{16}$ " x  $2\frac{1}{4}$ " **POPLAR** (700312)



HL122511  $\frac{3}{4}$ " x  $2\frac{1}{4}$ " **POPLAR** (78788)



HL1250  $\frac{3}{4}$ " x  $2\frac{1}{2}$ " **POPLAR** (700314) (6/8 Leg 700315)



HL1275  $\frac{3}{4}$ " x  $2\frac{3}{4}$ " **POPLAR** (700316) (6/8 Leg 700317)



HL12752  $\frac{3}{4}$ " x  $2\frac{3}{4}$ " **POPLAR** (700320)

## CASING

HL130029 3/4" x 3" **POPLAR** (78793)HL13251 3/4" x 3 1/4" **POPLAR** (700322) (6/8 Leg 700323)HL13254 3/4" x 3 1/4" **POPLAR** (700324) (6/8 Leg 700325)HL1350 3/4" x 3 1/2" **POPLAR** (700326) (6/8 Leg 700327)  
**FINGERJOINT POPLAR** (171911)HL1350F 3/4" x 3 1/2" **POPLAR** (700334)HL13501 3/4" x 3 1/2" **POPLAR** (700328) (6/8 Leg 700329)

# CASING



HL135018 3/4" x 3 1/2" **POPLAR** (232857)



HL135022 3/4" x 3 1/2" **POPLAR** (78790)



HL1350102 3/4" x 3 1/2" **POPLAR** (228023)



HL1350181 3/4" x 3 1/2" **POPLAR** (228022) (6/8 Leg 263081)



HL1550F 3/4" x 5 1/2" **POPLAR** (171900)


## BACKBAND · 3/4" THROAT



**HL610013**  
1" x 7/8"  
**POPLAR**  
(228025)



**HL61252**  
3/4" x 1 1/4"  
**POPLAR**  
(171908)



**HL61383**  
1 1/2" x 1 3/8"  
**POPLAR**  
(700409)



**HL613813**  
7/8" x 1 3/8"  
**POPLAR**  
(110540)



**HL6150**  
13/16" x 1 1/2"  
**POPLAR**  
(700410)

# BASE



HL2300 7/16" x 3" **POPLAR** (700344)



HL2300M 7/16" x 3" **POPLAR** (700345)



HL2350 5/8" x 3 1/2" **POPLAR** (700346)



HL235011 1 1/16" x 3 1/2" **POPLAR** (78814)



HL2400 7/16" x 4" **POPLAR** (700347)



HL245018 Modified 5/8" x 4 1/2" **POPLAR** (228024)



## BASE



HL25005 Modified  $\frac{5}{8}$ " x  $4\frac{1}{2}$ " **POPLAR** (228325)



HL24254  $\frac{5}{8}$ " x  $4\frac{1}{4}$ " **POPLAR** (78801)

HL252513  $\frac{5}{8}$ " x  $5\frac{1}{4}$ " **POPLAR** (78803) **FINGERJOINT POPLAR** (78802) shown

HL272516  $\frac{5}{8}$ " x  $7\frac{1}{4}$ " **POPLAR** (78807)



HL2550  $1\frac{1}{16}$ " x  $5\frac{1}{2}$ " **POPLAR** (700353)




HL2450  $1\frac{1}{16}$ " x  $4\frac{1}{2}$ " **POPLAR** (700349)

HL25502  $1\frac{1}{16}$ " x  $5\frac{1}{2}$ " **POPLAR** (700354) shown



HL255010  $\frac{5}{8}$ " x  $5\frac{1}{2}$ " **POPLAR** (229624)

# BASE BLOCKS



**HL2388**  
1" x 3<sup>7</sup>/<sub>8</sub>" x 9"  
**POPLAR**  
(171905)

**HL2413**  
4<sup>1</sup>/<sub>8</sub>" x 7<sup>1</sup>/<sub>2</sub>" for 3<sup>1</sup>/<sub>2</sub>" casing  
**POPLAR** (67638)


**HL2613**  
6<sup>1</sup>/<sub>8</sub>" x 7<sup>1</sup>/<sub>2</sub>" for 5<sup>1</sup>/<sub>2</sub>" casing  
**POPLAR** (67639) shown

**HL2788**  
7<sup>7</sup>/<sub>8</sub>" x 12" for 7<sup>1</sup>/<sub>4</sub>" casing  
**POPLAR** (67640)

CARTER LUMBER · HOLMES LUMBER

HARDWOOD MOULDINGS

## CROWN



HL3175  $\frac{3}{4}$ " x  $1\frac{3}{4}$ "  
**POPLAR** (700364)  
 Rise:  $1\frac{1}{4}$ " Run:  $1\frac{5}{16}$ "



HL317513  $\frac{3}{4}$ " x  $1\frac{3}{4}$ "  
**POPLAR** (39189)  
 Rise:  $1\frac{5}{16}$ " Run:  $1\frac{1}{8}$ "




HL3225  $\frac{5}{8}$ " x  $2\frac{1}{4}$ "  
**POPLAR** (700363)  
 Rise:  $1\frac{13}{16}$ " Run:  $1\frac{7}{16}$ "




HL3325  $\frac{3}{4}$ " x  $3\frac{1}{4}$ "  
**POPLAR** (700365)  
 Rise:  $2\frac{9}{16}$ " Run:  $2\frac{1}{16}$ "

# CROWN



HL33251  $\frac{3}{4}$ " x  $3\frac{1}{4}$ "  
**POPLAR** (700366)  
Rise: 2-9/16" Run: 2"



HL332513  $\frac{3}{4}$ " x  $3\frac{1}{4}$ "  
**POPLAR** (78823)  
Rise: 2-1/2" Run: 2-1/16"



HL3344  $\frac{7}{8}$ " x  $3\frac{7}{16}$ "  
**POPLAR** (213190)  
Rise: 2-7/16" Run: 2-7/16"



HL3425  $\frac{3}{4}$ " x  $4\frac{1}{4}$ "  
**POPLAR** (700367)  
**FINGERJOINT POPLAR** (171916)  
Rise: 3-3/8" Run: 2-5/8"

## CROWN



HL342510  $\frac{3}{4}$ " x  $4\frac{1}{4}$ "  
**POPLAR** (78820)  
 Rise:  $2\text{-}13/16$ " Run:  $3\text{-}3/16$ "



HL342511  $\frac{3}{4}$ " x  $4\frac{1}{4}$ "  
**POPLAR** (78824)  
 Rise:  $3\text{-}1/4$ " Run:  $2\text{-}11/16$ "



HL350011  $23/32$ " x 5"  
**POPLAR** (231494)  
 Rise:  $3\text{-}9/16$ " Run:  $3\text{-}1/2$ "



HL3525  $\frac{3}{4}$ " x  $5\frac{1}{4}$ "  
**POPLAR** (700368)  
**FINGERJOINT POPLAR** (171917)  
 Rise:  $4\text{-}5/16$ " Run:  $2\text{-}5/8$ "

# CROWN




HL352517 3/4" x 5 1/4"  
**POPLAR** (78822)  
Rise: 3-9/16" Run: 3-7/8"



HL352518 3/4" x 5 1/4"  
**POPLAR** (78825)  
Rise: 4" Run: 3-3/8"

## CROWN



HL3532  $1\frac{1}{16}'' \times 5\frac{3}{8}''$   
**POPLAR** (78827)  
Rise: 4" Run: 3-1/2"



HL3625  $\frac{7}{8}'' \times 6\frac{1}{4}''$   
**POPLAR** (700369)  
Rise: 5" Run: 3-13/16"

## CHAIR RAIL



HL5238  $\frac{3}{4}$ " x  $2\frac{3}{8}$ "  
**POPLAR** (700374)



HL5275  $1\frac{1}{16}$ " x  $2\frac{3}{4}$ "  
**POPLAR** (700376)



HL52752  $\frac{3}{4}$ " x  $2\frac{1}{2}$ " **POPLAR** (71734)



HL54251  $\frac{7}{16}$ " x  $4\frac{1}{4}$ " **POPLAR** (69559)

## WINDOW SILL



HL92508 1" x  $2\frac{1}{2}$ "  
**POPLAR** (69564)



HL93503 1" x  $3\frac{1}{2}$ "  
**POPLAR** (700415)



HL955010 1" x  $5\frac{1}{2}$ "  
**POPLAR** (69562)

## BASE CAP



**HL2100**  
 $1\frac{1}{16}'' \times 1''$   
**POPLAR**  
 (700356)



**HL2125**  
 $\frac{3}{4}'' \times 1\frac{1}{4}''$   
**POPLAR**  
 (700357)



**HL21254**  
 $1\frac{1}{16}'' \times 1\frac{1}{4}''$   
**POPLAR**  
 (78828)



**HL21381**  
 $\frac{3}{4}'' \times 1\frac{3}{8}''$   
**POPLAR**  
 (171909)



**HL21442**  
 $\frac{9}{16}'' \times 1\frac{7}{16}''$   
**POPLAR**  
 (78815)



**HL2175**  
 $\frac{3}{4}'' \times 1\frac{3}{4}''$   
**POPLAR**  
 (700358)



**HL21751**  
 $\frac{5}{8}'' \times 1\frac{5}{8}''$   
**POPLAR**  
 (700359)



**HL21757**  
 $1\frac{3}{16}'' \times 1\frac{3}{4}''$   
**POPLAR**  
 (78831)

## PANEL MOULD



HL90571  
7/16" X 9/16"  
**POPLAR**  
(78832)



HL90756  
1/4" X 3/4"  
**POPLAR**  
(700407)



HL71005  
1/2" X 3/4"  
**POPLAR**  
(69560)



HL7094  
1/2" X 15/16"  
**POPLAR**  
(78847)



HL7125  
5/8" X 1 1/4"  
**POPLAR**  
(700408)



HL71388  
3/4" X 1 3/8"  
**POPLAR**  
(78830)



HL716312  
1 1/16" X 1 5/8"  
**POPLAR**  
(110541)

## QUARTER ROUND



HL2075  
3/4" X 3/4"  
**POPLAR**  
(700382)

## SHOE MOULD



HL2050  
1/2" X 3/4"  
**POPLAR** (700381)  
**RED OAK** (700252)  
**WHITE OAK** (71694)  
**FLEX** (78220)

## SCREEN MOULD



HL90755  
1/4" X 3/4"  
**POPLAR**  
(207352)

## COVE



HL3075  
3/4" X 3/4"  
**POPLAR** (700383)  
**WHITE OAK** (78264)

## GLASS BEAD



HL7050  
 $\frac{7}{16}$ " x  $\frac{1}{2}$ "  
**POPLAR**  
 (228030)



HL9044  
 $\frac{7}{16}$ " x  $\frac{1}{2}$ "  
**POPLAR**  
 (700412)

## MULLIONS



HL71253  $\frac{3}{8}$ " x  $1\frac{1}{4}$ "  
**POPLAR** (172010)



HL72005  $\frac{3}{8}$ " x 2"  
**POPLAR** (172012)



HL7250  $\frac{3}{8}$ " x  $2\frac{1}{2}$ "  
**POPLAR** (172011)

CABINET  
MOULD

HL907515  
 $\frac{5}{16}$ " x  $\frac{3}{4}$ "  
**POPLAR**  
 (69060)



HL715013  $\frac{3}{4}$ " x  $1\frac{1}{2}$ "  
**POPLAR** (69059)

OUTSIDE  
CORNER

HL9106  
 $1\frac{1}{16}$ " x  $1\frac{1}{16}$ "  
 $\frac{3}{4}$ " inside dimension  
**POPLAR** (700384)

## LATTICE



HL114 1/4" x 1 1/4"  
**POPLAR** (113458)



HL158 1/4" x 1 5/8"  
**POPLAR** (700424)



HL134 1/4" x 1 3/4"  
**POPLAR** (113457)



HL250 1/4" x 2 1/2"  
**POPLAR** (700425)

## DOOR STOP



HL4138  
7/16" x 1 3/8"  
**POPLAR**  
(700378)



HL4138M  
7/16" x 1 3/8"  
**POPLAR**  
(700379)



HL41389  
7/16" x 1 3/8"  
**POPLAR** (112513)  
(6/8 Leg 112512)

## NOSING



HL71251  
1/2" x 1 1/4"  
**POPLAR**  
(700421)



HL71252  
1 1/16" x 1 1/4"  
**POPLAR**  
(700422)



HL715017  
1 1/16" x 1 1/2"  
**POPLAR**  
(172624)

## HALF ROUND



HL7075  
 $\frac{3}{8}'' \times \frac{3}{4}''$   
**POPLAR**  
 (171896)

HL9100  
 $\frac{1}{2}'' \times 1''$   
**POPLAR**  
 (171897)

## ASTRAGAL



HL6-AST  
 $1\frac{1}{4}'' \times 2''$   
**POPLAR**  
 (8' - 74455)

## LANDING TREAD



HL8090-5  $1\frac{1}{16}'' \times 5\frac{1}{2}''$  **POPLAR** (84230), **RED OAK** (84269), **WHITE OAK** (71695) shown  
 HL8090-7  $1\frac{1}{16}'' \times 7\frac{1}{4}''$  **POPLAR** (171895), **RED OAK** (171889), **WHITE OAK** (110123)

## PLANKING



HL93251-525  $\frac{3}{4}'' \times 5\frac{1}{2}''$  (5 $\frac{1}{4}''$  Coverage) **POPLAR** (109186)

## DOOR JAMB



HL4456  $1\frac{1}{16}'' \times 4\frac{5}{8}''$  **POPLAR** (Lin 700385) (6/8 Leg 700389) (8/0 Leg 700390) shown  
 HL4656  $1\frac{1}{16}'' \times 6\frac{5}{8}''$  **POPLAR** (Lin 700388) (6/8 Leg 700394) (8/0 Leg 700395)

## CASING



WM356P 1 1/16" x 2 1/4"

**PRIMED FINGERJOINT PINE**

(Lin in 14' 700120)

(6/8 Leg 700121)

## BASE




WM623J 9/16" x 3 1/4" **PRIMED FINGERJOINT PINE** (700126)



WM620J 9/16" x 4 1/4" **PRIMED FINGERJOINT PINE** (29349)

## SCREEN MOULD



WM142

**SOLID PINE**

1/4" x 3/4"

(700137)

## SHOE



126P

1/2" x 3/4"

**PRIMED  
FINGERJOINT PINE**

(700112)

**SOLID PINE**

(700136)



L254

7/16" x 3/4"

**PRIMED  
FINGERJOINT PINE**

(213140)

## CROWN



LWM49LP  $\frac{9}{16}'' \times 3\frac{5}{8}''$   
**PRIMED FINGERJOINT PINE** (172145)  
 Rise: 3" Run:  $2\frac{3}{32}''$

## DOOR STOP



WM947P  
 $\frac{3}{8}'' \times 1\frac{1}{4}''$   
**PRIMED FINGERJOINT PINE**  
 (Lin in 14' 700132)  
 (8/0 Leg 177683)



WM876P  
 $\frac{7}{16}'' \times 1\frac{3}{8}''$   
**PRIMED FINGERJOINT PINE**  
 (Lin in 14' 147230)

## PARTING STOP



WM254  
 $\frac{1}{2}'' \times \frac{3}{4}''$   
**SOLID PINE**  
 (700146)

## DOOR JAMB



HL4456  $1\frac{1}{16}'' \times 4\frac{5}{8}''$  **PRIMED FINGERJOINT PINE**  
 (6/8 Leg 700169) (8/0 Leg 700170)

# CASING



356M  $\frac{9}{16}$ " x  $2\frac{1}{4}$ " **MDF** (Lin in 14' 700084) (6/8 Leg 700085)



473LM  $\frac{9}{16}$ " x  $2\frac{1}{4}$ " **MDF** (Lin in 14' 52893)



795M  $1\frac{1}{16}$ " x  $2\frac{1}{2}$ " **MDF** (Lin in 14' 700107) (6/8 Leg 700108)



2488CAM  $\frac{3}{4}$ " x  $2\frac{3}{4}$ " **MDF** (700082)



CA3579  $1\frac{1}{16}$ " x 3" **MDF** (263357)



421M  $1\frac{1}{16}$ " x  $3\frac{1}{4}$ " **MDF** (700089)

# MEDIUM DENSITY FIBERBOARD (MDF)

CARTER LUMBER · HOLMES LUMBER

## CASING



HL445LM  $1\frac{1}{16}''$  x  $3\frac{1}{4}''$  **MDF** (700094)



14E2EM  $1\frac{1}{16}''$  x  $3\frac{1}{2}''$  **MDF** (700072)



99M  $1\frac{1}{16}''$  x  $3\frac{1}{2}''$  **MDF** (700111)



444M  $1\frac{1}{16}''$  x  $3\frac{1}{2}''$  **MDF** (700093)



24112PCAM  $1\frac{1}{16}''$  x  $3\frac{1}{2}''$  **MDF** (700081)

# BASE CAP



163LM  $\frac{9}{16}$ " x  $1\frac{3}{8}$ " **MDF** (700076)  
**FLEX** (103973)

# BASE



433LM  
 $\frac{1}{2}$ " x  $3\frac{1}{4}$ "  
**MDF**  
(52582)



623M  
 $\frac{1}{2}$ " x  $3\frac{1}{4}$ "  
**MDF**  
(700105)



20136CBM  
 $\frac{9}{16}$ " x  $4\frac{1}{4}$ "  
**MDF**  
(700079)



20168CBM  
 $\frac{9}{16}$ " x  $5\frac{1}{4}$ "  
**MDF**  
(52584)

CARTER LUMBER · HOLMES LUMBER

MEDIUM DENSITY FIBERBOARD (MDF)

# MEDIUM DENSITY FIBERBOARD (MDF)

CARTER LUMBER · HOLMES LUMBER

## BASE



**618M**  
 $\frac{1}{2}'' \times 5\frac{1}{4}''$   
**MDF**  
 (700103)



**430LM**  
 $\frac{9}{16}'' \times 5\frac{1}{2}''$   
**MDF**  
 (700091)



**CA3739**  
 $\frac{1}{2}'' \times 5\frac{1}{2}''$   
**MDF**  
 (226047)



**20232CBM**  
 $\frac{9}{16}'' \times 7\frac{1}{4}''$   
**MDF**  
 (227350)



**714E**  
 $\frac{1}{2}'' \times 7\frac{1}{4}''$   
**MDF**  
 (216452)

# TONGUE & GROOVE



**SL16**  
 $1\frac{1}{16}'' \times 5\frac{1}{4}''$   
**MDF**  
( $4\frac{15}{16}''$  Coverage)  
(700523)

**Nickel Gap**  
 $1\frac{1}{16}'' \times 7\frac{1}{8}''$   
**MDF**  
( $6\frac{3}{4}''$  Coverage)  
(194199)

MEDIUM DENSITY FIBERBOARD (MDF)  
CARTER LUMBER · HOLMES LUMBER

# MEDIUM DENSITY FIBERBOARD (MDF)

CARTER LUMBER · HOLMES LUMBER

## CROWN



49M  $\frac{9}{16}$ " x  $3\frac{5}{8}$ "  
**MDF** (700099)  
Rise: 3" Run:  $2\frac{3}{32}$ "

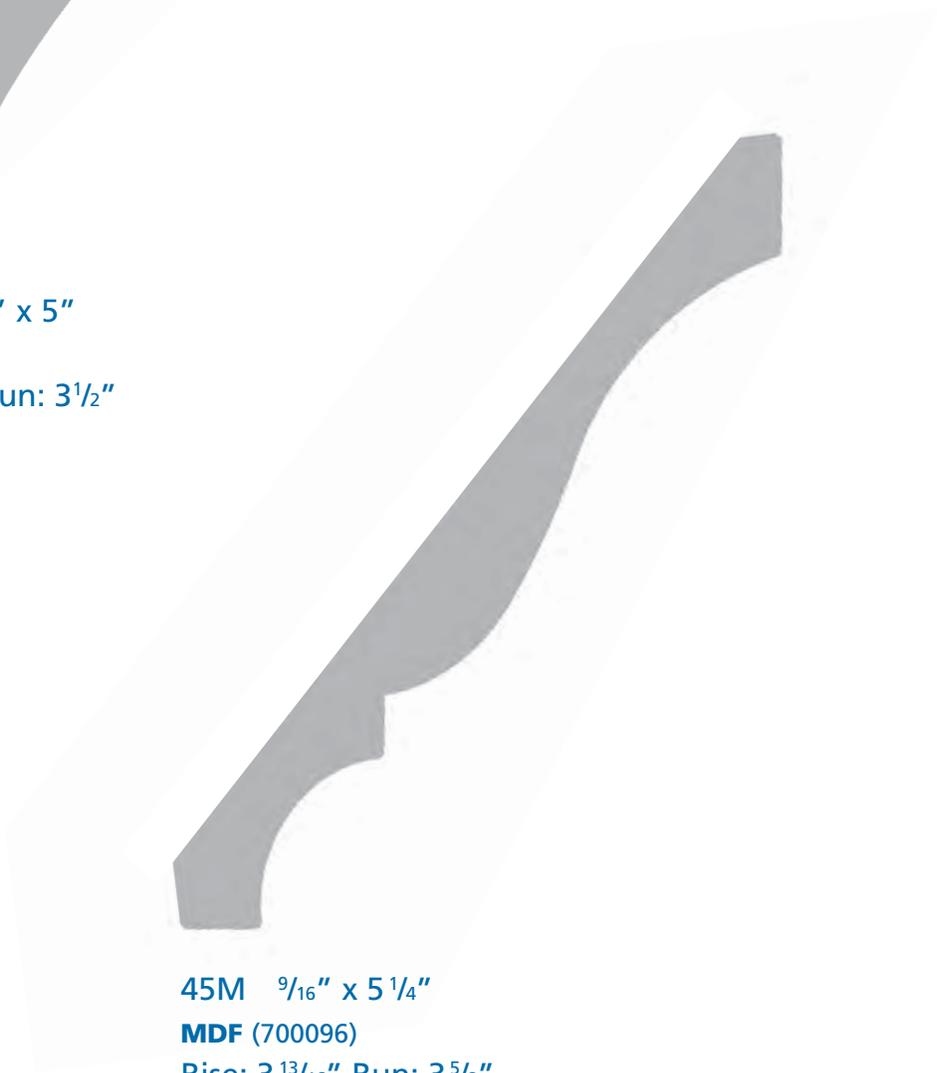


48LM  $\frac{5}{8}$ " x  $4\frac{1}{4}$ "  
**MDF** (700098)  
Rise:  $3\frac{1}{16}$ " Run: 3"

# CROWN



CR0027  $\frac{3}{4}'' \times 5''$   
**MDF** (263364)  
Rise:  $3\frac{9}{16}''$  Run:  $3\frac{1}{2}''$



45M  $\frac{9}{16}'' \times 5\frac{1}{4}''$   
**MDF** (700096)  
Rise:  $3\frac{13}{16}''$  Run:  $3\frac{5}{8}''$

# MEDIUM DENSITY FIBERBOARD (MDF)

CARTER LUMBER · HOLMES LUMBER

## CROWN



43M 1" x 6<sup>15</sup>/<sub>16</sub>"  
MDF (700090)  
Rise: 5<sup>9</sup>/<sub>32</sub>" Run: 4<sup>19</sup>/<sub>32</sub>"

## CHAIR RAIL



390LM 1<sup>1</sup>/<sub>16</sub>" x 2<sup>7</sup>/<sub>16</sub>"  
MDF (700086)

# STAIR PARTS



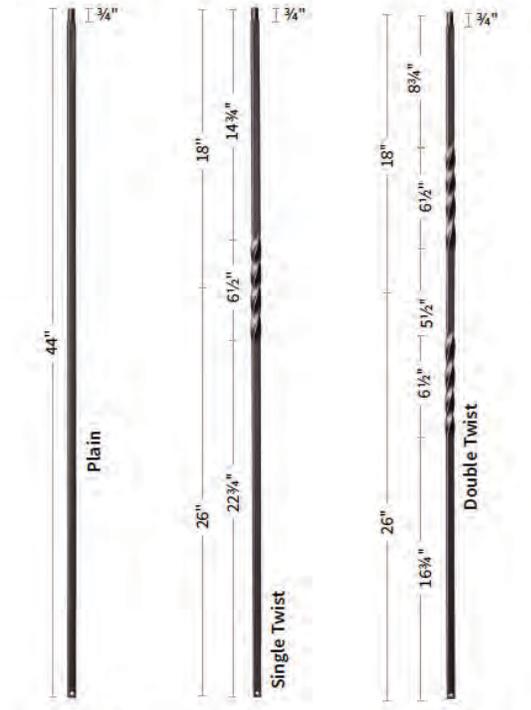
**9062BS**  
**SATIN BLACK**  
 Base Shoe with Set Screw  
 (78182)



**9063RS**  
**SATIN BLACK**  
 Rake Shoe with Set Screw  
 (78183)



**9064AK**  
**SATIN BLACK**  
 Adjustable Knuckle  
 (78184)



**9000TB**

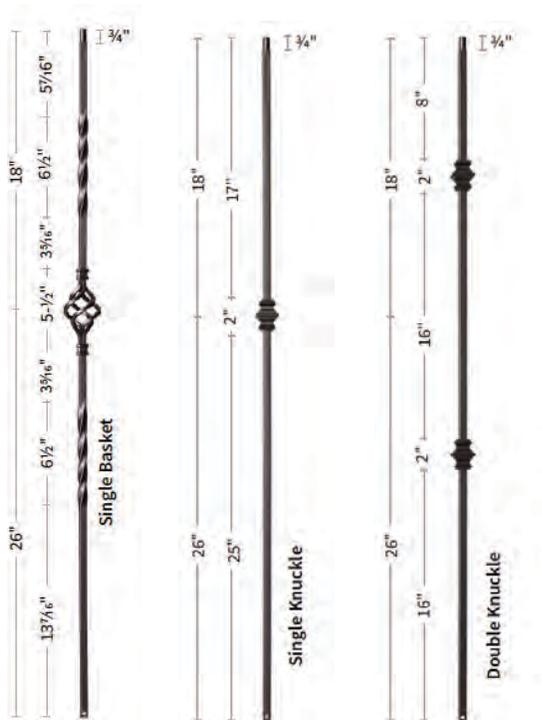
**SATIN BLACK**  
 (78175)

**9001TB**

**SATIN BLACK**  
 (78178)

**9002TB**

**SATIN BLACK**  
 (78179)



**9003TB**

**SATIN BLACK**  
 (78180)

**9006TB**

**SATIN BLACK**  
 (78176)


**9007TB**

**SATIN BLACK**  
 (78177)

# STAIR PARTS



**5361 POPLAR**  
 1-3/4" x 36" (104972)  
 1-3/4" x 42" (104973)




**5015 POPLAR**  
 1-1/4" x 36" (172978)

---


## Treads & Risers

10 1/2" x 48" Straight	Poplar (593741)
10 1/2" x 48" LH	Poplar (172039)
10 1/2" x 48" RH	Poplar (172038)
11 1/2" x 42" Straight	Poplar (78191)
11 1/2" x 48" Straight	Poplar (78192) Red Oak (78203) White Oak (213471)
11 1/2" x 48" LH	Poplar (78193) Red Oak (78204) White Oak (203780)
11 1/2" x 48" RH	Poplar (78194) Red Oak (78205) White Oak (203779)
11 1/2" x 54" LH	Poplar (78195)
11 1/2" x 54" RH	Poplar (78196)
7 1/2" x 48" Riser	Poplar (203761)
7 1/2" x 60" Riser	Poplar (592610)

# STAIR PARTS



**4091**  
**POPLAR (78210)**  
6-1/4" x 55"  
Mounting Block (78211)



**4075**  
**POPLAR (78209)**  
3-1/2" x 58"  
Mounting Block (78212)



**4002-48**  
**POPLAR (231443)**  
3-1/2" x 48"  
Chamfered Top

# STAIR PARTS



HL6010 2 1/4" x 2 3/8"  
**POPLAR** (172531)  
**POPLAR 1 1/4" Plow**  
 (172457)  
**RED OAK** (92288)



HL6210 2 5/8" x 2 3/8"  
**POPLAR** (172002)  
**POPLAR 1 3/4" Plow**  
 (172003)  
**RED OAK** (24565)  
**WHITE OAK** (263214)



HL6400 3" x 2 1/4"  
**POPLAR** (78218)



HL6519 2 5/8" x 3"  
**POPLAR** (172023)



HL92259 2 1/4" x 1 9/16"  
**POPLAR** (211952)



HL6203 1 5/8" x 5 1/2"  
**POPLAR** (117608)



HL6042 2 1/4" x 1 1/16"  
**POPLAR** (67494)  
**HEMLOCK** (700145)



HL6045 1" x 2 1/2"  
 1 1/4" Plow  
**POPLAR** (172607)



HL6006 1" x 3 1/8"  
 1 3/4" Plow  
**POPLAR** (172985)



HL114  
 Fillet  
 1/4" x 1 1/4"  
**POPLAR** (113458)



HL134  
 Fillet  
 1/4" x 1 3/4"  
**POPLAR** (113457)



HL7037  
 Oval Rosette  
 4" x 5 1/2"  
**POPLAR** (172464)  
**RED OAK** (172449)



HL7033  
 Rectangular  
 Rosette  
 4 5/16" x 6"  
**POPLAR** (102635)  
**RED OAK** (102636)

# PLYWOOD

## **Birch Plywood**

1/4" x 4' x 8' Domestic (111128)  
1/2" x 4' x 8' Domestic (72442)  
3/4" x 4' x 8' Domestic (111079)  
3/4" x 4' x 10' Domestic (169511)  
1/4" x 4' x 8' Import (169319)  
3/4" x 4' x 8' Import (169321)

## **Maple Plywood**

3/4" x 4' x 8' (169378)

## **Red Oak Plywood**

1/4" x 4' x 8' (166276)  
3/4" x 4' x 8' (162969)

## **White Oak Plywood**

3/4" x 4' x 8' (169345)

## **Beaded**

1/4" x 4' x 8' Birch (2" on Center) (168273)  
1/4" x 4' x 8' Primed MDF (2" on Center) (168447)  
1/4" x 4' x 8' Custom MDF (Raw) (2" on Center) (78226)

## **HDF Ultra Core**

(Plywood Core with MDF Veneer)

1/2" x 4' x 8' (213191)  
3/4" x 4' x 8' (147191)

## **MDF**

1/4" x 4' x 8' (170349)  
1/2" x 4' x 8' (14934)  
3/4" x 4' x 8' (170334)  
3/4" x 4' x 10' (68398)

## **MDF Shelving (Square Edge)**

3/4" x 11 1/4" x 8' (111894)  
3/4" x 11 1/4" x 12' (111895)  
3/4" x 15 1/4" x 8' (111896)  
3/4" x 15 1/4" x 12' (111897)

BRINGING YOU

*Holmes County craftsmanship.*



# Holmes Lumber

*The Lumberyard For Professionals*

**Westerville**  
614-939-0670

**Dublin**  
614-504-2540

**Dublin (Lumber)**  
614-873-4411

**Lancaster**  
740-654-7611

**Newark**  
740-366-7308

**Reynoldsburg**  
740-927-3700

**Sunbury**  
740-965-4600

[holmeslumber.com](http://holmeslumber.com)